

The ATA Reference Design Kits enable licensees to develop a variety of standards-based next generation product configurations with extensive features and world-wide configurability. VoCAL's highly optimized On-OneTM DSP technology is used to reduce system cost by controlling all ATA operations and performing advanced signal processing on a single state-of-the-art DSP. These designs far surpass the competition in terms of cost advantage and time-to-market potential, and VoCAL's extensive customization support allows quick and easy implementation of value added features.

Configurations

Product configurations (please see diagrams on next page):

- 1 Analog Port (FXS), 1 Ethernet
- 2 Analog Ports (FXS), 1 Ethernet
- 2 Analog Ports (FXS), 2 Ethernet

The designs include PSTN lifeline support via a failover relay. A full FXO is supported with the addition of a codec and DAA hardware.

Features

Included are all the standard features expected of an ATA, plus innovative customer demanded premium features. With the patent-pending VoCAL VoATA control software, an end user can manage up to four VoIP service providers with a single ATA. User access may be automatic on a per-number basis, or can be as simple as using a standard long distance prefix such as "1010825...".

Compatibility and Interoperability

All VQCAL Software benefits from over 15 years of service history. Compatibility has been assured by many current licensees and extensive testing with popular industrial products such as Cisco, Quintum and Asterisk. Configurations for service provides such as Vonage, Free World Dialup (FWD) and many others are available. Individual user configuration can be completely managed from the web interface built into the VoATA software, or restricted as desired by the licensee.

Provisioning


The VoCAL VoATA software is designed to support many common provisioning requirements. All tone and ring cadences and frequencies are configurable to meet world-wide expectations. Individual advanced features may be configured based on the customer's service plan, and administrators may prepare configuration change files and firmware updates for automatic distribution to deployed ATA's.

www.vocal.com

Tel: 716/688-4675 Fax: 716/639-0713

VOCAL Technologies, Ltd., 2008

VOCAL Analog Telephone Adapter



2x2+1 Development board

Unlike traditional architectures, the 2x2+1 ATA hardware and software designs fully utilize leading DSP resources and advanced patent-pending algorithms to eliminate the need for an additional RISC processor, reducing the cost of typical bill of material by as much as \$8 per design. The solution is ideal for VoIP equipment suppliers desiring to add a low-cost, compact ATA solution to their portfolios.

The 2x2+1 ATA solution supports up to two telephone lines, two Ethernet ports and a PSTN life-line port for automated voice service switching in case of a power outage or network disconnection and is stackable to larger port configurations. End users can connect their homes and businesses to VoIP services using conventional wired and cordless phones without incurring additional monthly service fees or adding extra hardware. The 2x2+1 ATA solution initiates calls using the rapidly emerging IP telephony standard Session Initiation Protocol (SIPv2) and supports multiple advanced codecs to optimize performance. For VoIP service providers looking for a design that is

easily configurable with their networks, the solution provides secure and sophisticated Web-based provisioning and firmware update technology.

The 2x2+1 ATA solution is reconfigurable in the field and designed to give OEMs and service providers the ability to bring their products to market quickly and deploy them with immediate interoperability in most broadband VoIP service provider networks. OEM customers can also take advantage of VOCAL's high-end customization capabilities, including reference design assistance and integration of value-added features.

Reference Design Kit

The ATA Reference Design Kits from VoCAL offer the following capabilities:

Technical Specifications

Voice-over-IP (VoIP) protocols

SIPv2 - Session Initiation Protocol (RFC 3261, 3262, 3263, 3264)

SDP - Session Description Protocol (RFC 2327)

RTP - Real-Time Protocol (RFC 1889, 1890)

RTCP - Real-Time Control Protocol (RFC 1889) RFC 2833 X-NSE Tone Events for SIP/RTP

RFC 2833 AVT Tone Events for SIP/RTP

Fax Support

G.711 Fax Pass-Through

T.38 - Real-Time Fax Over IP

T.38 using UDP

T.38 using RTP

Network Protocols

IPv4 - Internet Protocol Version 4 (RFC 791)

TCP - Transmission Control Protocol (RFC 793)

UDP - User Datagram Protocol (RFC 768)

ICMP - Internet Control Message Protocol (RFC 792)

RARP - Reverse Address Resolution Protocol (RFC 903)

ARP - Address Resolution Protocol (RFC 826)

DNS- Domain Name Server

DHCP Client - Dynamic Host Control Protocol (RFC 2131)

NTP - Network Time Protocol (RFC 1305)

SNTP - Simple Network Time Protocol (RFC 2030)

STUN - Simple Traversal of UDP over NATs (RFC 3789)

HTTP - HyperText Transfer Protocol

TFTP - Trivial File Transfer Protocol (RFC 1350)

NAT/Firewall Support (2x2 product configuration)

Router

NAT Firewall

Gateway and DMZ Port Forwarding

DHCP Server

PPPoE - Point to Point Protocol over Ethernet (RFC 2516)

Voice Codecs

G.711 - Pulse Code Modulation

G.723.1 - 6.4 and 5.3 kbps ACELP/MP-MLQ

G.726 - 16, 24, 32 and 40 kbps ADPCM

G.728 - 16 kbps LD-CELP

G.729A - 8 kbps CS-ACELP

G.729B - Silence Detection/Comfort Noise Generation

iLBC - Internet Low Bitrate Codec

Telephony

Q.24 DTMF Generation with Zero Crossing Cutoff

Q.24 DTMF Detection exceeding Bellcore Specifications

Configurable Tone Generation for 4 Sets of Frequencies and

4 Sets of On/Off Cadence

Caller ID Type I (On-hook) Generation

Caller ID Type I (Off-hook) Generation

Caller ID Type I Detection

Caller ID Type II Detection

Line-echo cancellation

G.168 Line Echo Cancellation

Echo Canceller for Each Port

16 ms Echo Length

Nonlinear Echo Suppression (ERL greater than 28 dB for f =

300 to 3400 Hz)

Double-Talk Detection

Quality of Service

Layer 2 Class-of-Service (CoS) Tagging (802.1P)

Layer 2 (802.1Q VLAN)

Layer 3 Type-of-Service (ToS) Tagging (RFC 791/1349)

Layer 3 DIFFServ (RFC 2475)

Hardware Features

Data Network

Ethernet - 10baseT RJ-45

Ethernet - 10baseT/100baseTx RJ-45 (Optional)

Ethernet WAN Port RJ-45

Ethernet LAN Port RJ-45

Configurable MAC Address (IEEE 802.3)

Analog Telephone Ports

FXS Analog RJ-11 Ports (#)

Up to 5 REN

Configurable Terminating Impedance - 8 Settings

-48V Nominal Battery

85V Ringing

Sinusoidal or Trapezoidal Ringing

PSTN Port

FXO Analog RJ-11 Ports (#)

Lifeline Port (Processor Controlled Relay)

Dial Plan Accessible

Relay Deactivated on Power Fail

Indicators

Tri-Color LEDs (Red, Orange, Green) POWER LED (Power, Registration, Use) LAN LED (Activity and Link Fail) MESSAGE LED (Message Waiting, Update Failure) LINE LEDS (Line Status)

Reset Button

System Reset

Reset Configuration to Factory Defaults when Held

12V DC Input 0.8 Amp (2 FXS with 4 REN)

Feature List

Phone User Services

Place/Cancel Outgoing Calls **Answer Incoming Calls** Full Duplex Audio Flexible Dial Plan Support Fax Tone Detection (Pass Through) ITU T.38 Fax Support PSTN Line Support (Dial and Backup) PSTN Emergency 911/999

Call-in Profiles

IPBX (Internet Private Branch Exchange) IHT (Internet Home Termination) SIHT (Simple Internet Home Termination) SIOT (Small Internet Office Termination)

Voice features

Silence Suppression (DTX) Comfort Noise Generation (CNG) Packet Loss Concealment (PLC) Dynamic Jitter Buffer (Adaptive) Audio Codec Preferences Dynamic Payload Negotiation Codec Name Assignment Adjustable Audio Frames per Packet

Voice Activity Detection (VAD)

Telephony

CLASS Features Call Waiting Enable/Disable Caller ID Display Enable/Disable Call Waiting Caller ID Enable/Disable Blocked Call List for a Specified Number Distinctive Ring for a Specified Number Block/Unblock Caller ID Block/Unblock Caller ID for One Call Accept Priority Call of a Specified Number Busy Number Redial Call Return (Call the Last Caller) Deactivate/Activate Call Waiting for Current Call Call Forwarding - Forward Priority Call of a Specified Number - Forward on Busy - Forward on No Answer - Forward all Calls

Speed Dial (8 + 20 Numbers)

Block Anonymous Calls Do Not Disturb

Call Transfer

3-way Conference Calling with Local Mixing

Redial Call Hold Call Waiting/Flash Flash Hook Timer **Delay Disconnect** Hot Line and Warm Line Calling Call Blocking with Toll Restriction

Caller ID Generation (Name & Number) - Bellcore, DTMF, **ETSI**

Call Waiting Caller ID with Name/ Number

Distinctive Ringing Distinctive Call Waiting

MWI - Message Waiting Indicator Tone and Visual

VMWI Via FSK Polarity Control

Call Progress Tones

Programmable Tone Generation Patterns Four Tones, Four On/Off Time Pairs

- Initial Dial Tone
- Secondary Dial Tone
- Stuttered Dial Tone
- Message Wait Dial Tone
- Call Forward Dial Tone
- Pre-Ringback Dial Tone
- Ring Back Tone
- Call Waiting Tone
- Call Holding Tone
- Call Disconnect Tone
- Call Conference Tone
- Busy Tone
- Reorder Tone (Network/Fast Busy)
- Off Hook Warning Tone (Howler Tone)
- SIT Tones 1 to 4
- Prompt Tone
- Confirm Tone
- Input Error Tone
- Number Error Tone

Ringing Patterns

Programmable Ring Patterns Four On/Off Time Pairs

- Default Ring
- Hold Rering
- Call Back Ring
- Call Back Ring Splash
- Call Forward Ring Splash
- Message Waiting Ring Splash
- 8 Distinctive Ring Patterns

Distinctive Call Waiting

Programmable Tone Generation Four Tones, Four On/Off Time Pairs 8 Distinctive Call Waiting Patterns

LED Display Patterns

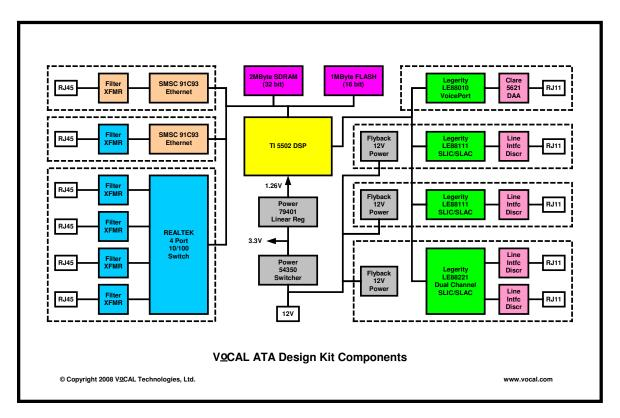
Tri-Color LEDs (Red, Orange, Green) Programmable LED Patterns Four On/Off Time Pairs Configurable Display Priority

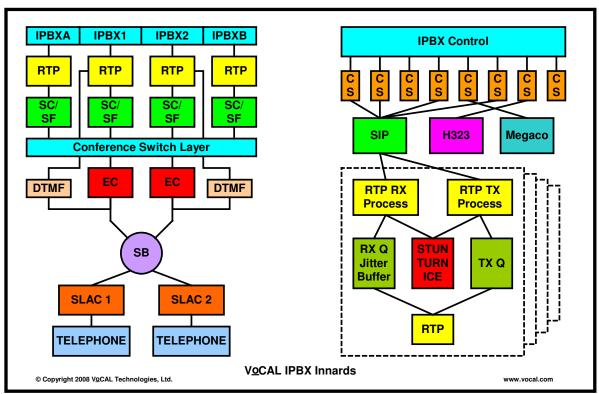
- Use and Waiting
- Ringing or Waiting
- PSTN in Use
- Use and Hold
- Line in Use
- Call Holding
- Do Not Disturb
- Call Forward

- Message Waiting

VOCAL Technologies, Ltd. 90A John Muir Drive **Buffalo, New York 14228**

www.vocal.com Tel: 716/688-4675 Fax: 716/639-0713 VOCAL Technologies, Ltd., 2008





Voice-over-IP (VoIP) protocols

Power-on Auto Registration Re-registration with SIP Proxy Server SIP over UDP SIP Authentication (HHP Digest with MD5)

Quality of Service

Port Priority for VoIP Packets from Application High and Low Priority Transmit Queues for Interface

NAT/Firewall Support

Built-in Router

Automated NAT Traversal Without Manual Manipulation of Firewall/NAT NAT Traversal for Private Networks with STUN (RFC3489) NAT Firewall Gateway and DMZ Port Forwarding LAN Pass Through Voice Priority PPPoE - Point-to-Point Protocol over Ethernet (RFC2516)

Security

Provisioning/Configuration/Authentications Password Protected Web based Administration RC4 Encryption for TFTP Configuration Profiles Authentication (DIGEST using MD5)

Remote Configuration/Maintenance

Web Configuration via Built-in Web Server Configuration Update via TFTP or HTTP Firmware Upgrade via TFTP or HTTP SYSLOG Update/Upgrade Processing Notifications

Documentation

Administration Guide Installation Guide Configuration Guide